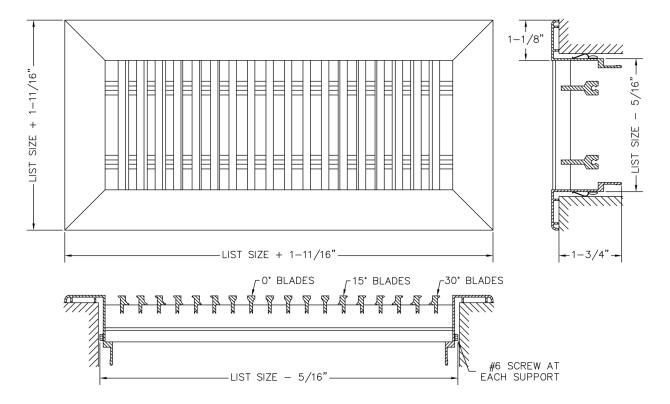


DAF | Floor Bar Linear Grille



- Fully extruded, high quality aluminum construction for a stylish appearance.
- Blade deflection transitions from 0°, 15° and 30° for wider air distribution.
- Reinforced core designed for floor applications.
- Fixed blades parallel to the long dimension.
- Lengths available on 1/2" increments as standard. Custom sizes available down to 1/16" increments.
- Available with durable powder coat finish.



1. Specify a Length	2. Select a Height	3. Select a Finish
(3" - 8")	□ 8"	<u> </u>
	1 0"	S - Silver
	□ 12"	☐ <u>B</u> - Brown
☐ Inches ☐ MM	14 "	<u>M</u> - Mill
	□ 16"	FB - Flat Black
	□ 18"	Special:

Updated - More sizes now available!

Additional Option



4. Select a Lead Time	Alternative Mounting Options	
3 Day Ship	<u>B</u> - Spring Clips are standard. Select only if a alternative mounting option is preferred:	
Next Friday	A - Screw Holes	
Standard	☐ <u>TB</u> - No Mounting	

Project / Location:	
Architect:	
Engineer:	
Contractor	

See specific submittal pages for option listed below. \square $\underline{\square}$ - Opposed Blade Damper

Phone: (519) 737-1199 Fax: (519) 737-1831 Email: mail@dayus.com Web: www.dayus.com S290 Pulleyblank St., RR#1 Windsor, Ontario N9G 0B8



Delivery



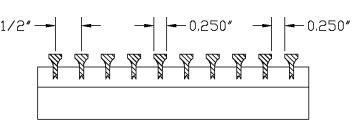


BLADE OPTIONS

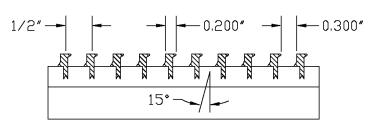
-00 0° 13/64" blades on 1/2" centers

1/2" - | - 0.200" - | - 0.300" 1/2" - | - 0.250" - | - 0.250"

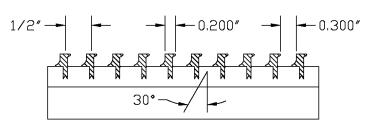
0° 1/4" blades on 1/2" centers




-15 15° 13/64" blades on 1/2" centers



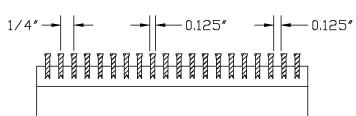
-30 30° 13/64" blades on 1/2" centers



-82 0° 1/8" blades on 1/2" centers



0° 1/8" blades on 1/4" centers



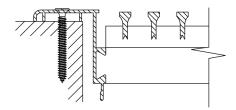






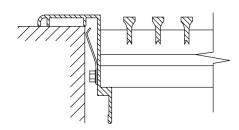
MOUNTING

-A Screw Holes



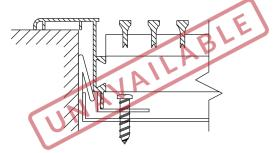
Color matched screws with countersunk screw holes.

-BSpring Clips



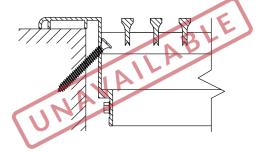
Hidden clips behind the flange to keep the grille secure in the opening. Only suitable for floor & sill applications.

Concealed Brackets



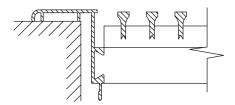
Product is fastened to duct-mounted brackets, which are concealed behind the blades.

-D Sidewall Screw Holes



Screw holes are drilled at a 45° angle on inner flange.
Only available with Removable Core.

-TBNo Mounting



Designed for lay-in ceiling and custom applications. For lay-in, order 2" under to account for flange.

e.g. 22" x 10" will have O.D. 23-11/16" x 11-11/16" and fit a standard 24" x 12" T-bar opening.