

DASLJ |

resistance and reduced noise.

Slot Linear Diffuser w/ **Mud-In Frame**

Mud-in, recessed flange frame to be taped & plastered over.

Available in any length. Lengths over 84" are joined together

with provided alignment pins for continuous appearance. Maximum length of pattern controllers is 60". Lengths over 60"

will be provided with multiple pattern controllers.

control. Controllers made from extruded aluminum for corrosion

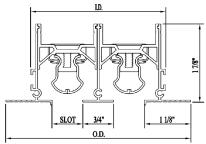
Available on 1/2" increments as standard. Custom sizes available

Aerodynamic ice-tong controllers allow for 180° pattern

Fully extruded, high quality aluminum construction.



Width Dimensions by Slot



I.D. = Inside Dimension O.D. = Outside Dimension						
	1/2" SLOT		3/4" SLOT		1" SLOT	
# OF SLOTS	I.D.	O.D.	I.D.	O.D.	I.D.	O.D.
1	1-5/8"	2-3/4"	1-7/8"	3"	2-1/8"	3-1/4"
2	2-7/8"	4"	3-3/8"	4-1/2"	3-7/8"	5"
3	4-1/8"	5-1/4"	4-7/8"	6"	5-5/8"	6-3/4"
4	5-3/8"	6-1/2"	6-3/8"	7-1/2"	7-3/8"	8-1/2"

Length Dimensions for End Configurations



-	LIST SIZE	
	I.D.	
		Ę.
		_
	O.D.	

O.D. = Outside Dimension

I.D. = Inside Dimension

	<u>E2</u> - Both Ends	<u>E1</u> - One End	<u>E0</u> - Open Ends
I.D.	List - 1/2"	List - 1/4"	List Size
O.D.	List + 1-1/2"	List + 3/4"	List Size

down to 1/16" increments.	
Available with durable powder coat finish.	

1. Select a Slot Width

<u>□</u><u>10</u> - 1" slot

П

•

•

- 2. Select a Number of Slots
- 1 1 Slot
- □ <u>75</u> 3/4" slot
- 2 2 Slots
- 3 3 Slots
 - <u>4</u> 4 Slots

3. Select a Mounting Option 4. Select an End Configuration

- <u>A</u> Screw Holes
 - □ E1 One End □ <u>E0</u> - None

<u>E2</u> - Both Ends

- <u>C</u> Concealed Bracket
- **<u>TB</u>** No Mounting
- \square D - Concealed Screw Holes

5. Specify the Length Dimension

- \square Inches \square MM
- 7. Select a Lead Time
- W White

6. Select a Finish

- 3 Day Ship
- □ Next Friday
- □ Standard Delivery
- Mitre Corners See Slot Linear options page for more details. MC 90 - 90° MC 135 - 135°

3 DAY SHIP
ANY SIZE. ANY MODEL. GUARANTEED

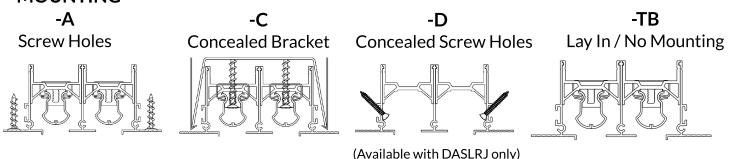
Project / Location:
Architect:
Engineer:

Contractor:



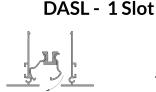


MOUNTING



AIR FLOW PATTERNS

* For diffusers with more than 2 slots, use in combination to achieve desired air pattern



Horizontal Left



Vertical

MITRED CORNERS

0.D. = 12.75

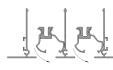
I.D. = 12.00

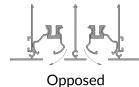
Horizontal Right



Fully Dampered

DASL - 2 Slot





One Way

Vertical and Horizontal

Mitred corners available at 90° (**MC 90**) and 135° (**MC 135**) as standard.

Corner units are provided with alignment pins for a precision match to straight sections.

O.D. and I.D., as shown in the diagram, are the same for 1-4 slots and all slot widths.

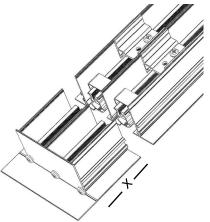
FIELD CUTTING

DASLJ are ordered to length from factory but can be cut to size in the field. Use a fine tooth, high speed, carbon blade for cutting aluminum.

135

A maximum of 3" can be cut from each end (X). For adjustments of more than 2" slide the retaining clip against support. Diffusers can be adjusted up to 6" by cutting both ends.

If end caps are included remove before cutting and reattach once cut.



Phone: (519) 737-1199 Fax: (519) 737-1831 Email: <u>mail@dayus.com</u> Web: <u>www.dayus.com</u> 5290 Pulleyblank St., RR#1 Windsor, Ontario N9G 0B8